


MODULAR THREE-PHASE UPS SYSTEMS

DPA 250 S4 (50 kW – 1,500 kW)

The most energy-lean UPS on the market





[•] Low cost of ownership

Technological innovation and energy saving in action

The DPA 250 S4 online double conversion modular uninterruptible power supply (UPS) represents the latest technological innovation.

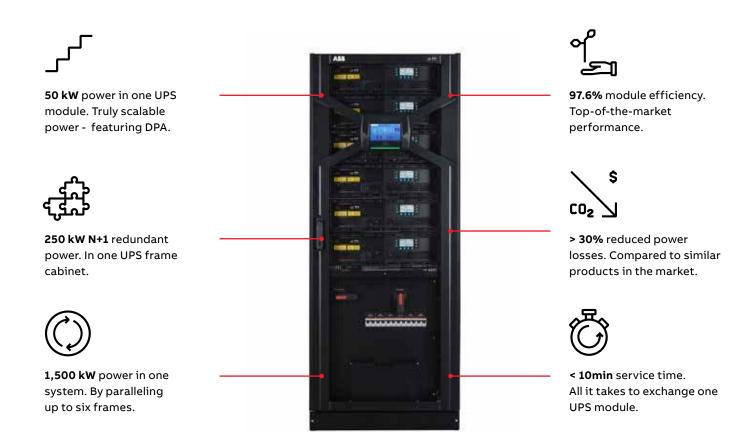
The DPA 250 S4 has a high-efficiency, modular architecture that offers best reliability for environmentally conscious organizations that also need zero downtime and low cost of ownership. The DPA 250 S4 is specially designed for critical, high-density computing environments such as small- to medium-sized data centers.

The DPA 250 S4 sets the standard for the next decade of UPS progress with advanced features such as its transformer-free IGBT converters that feature three-level topology with interleaving controls to enable market-leading efficiency of 97.6 percent for the UPS module. This high efficiency reduces operational costs and minimizes environmental impact.

This modular UPS is based on **decentralized** parallel architecture (DPATM), where every UPS module is practically its own UPS, having all the essential functional units needed for independent operation. DPA increases system reliability and availability compared to other modular UPS solutions in the market, as there is inherent redundancy between the UPS modules on all functional levels.

The DPA 250 S4 is specially designed for critical, high-density computing environments such as:

- · Small- to medium-sized data centers
- Commercial buildings and general IT applications
- Healthcare facilities
- Railway signaling applications and airports



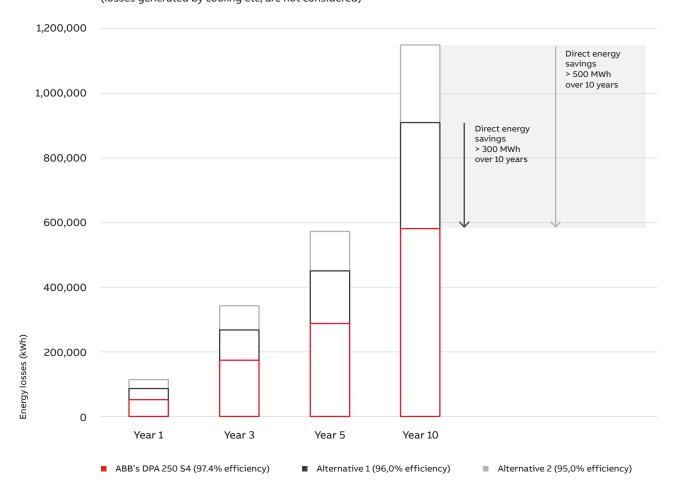
High efficiency reduces total cost of ownership (TCO)



01 The DPA 250 S4 significantly reduce your energy costs over time. For example, with a 250 kW load, you can have direct losses reduced by more than 500 MWh over 10 years, which at current price of electricity (0.1 EUR/kWh) results in savings of 50,000 EUR. With a reduced need for cooling and optimized electrical infrastructure, savings are even greater. Selecting a UPS with high efficiency saves operational expenditures over the service lifetime and minimizes the impact it has on the environment. Power losses are pure overhead costs and the DPA 250 S4 can reduce those losses by more than 30 percent compared to similar products in the market.

Featuring superior 97.6 percent UPS module efficiency and 97.4 percent system efficiency, the DPA 250 S4 reduces energy losses that create pure costs as direct electricity spend and costs for cooling. Thanks to three-level interleaved technology, the DPA 250 S4 achieves an efficiency of over 97 percent in a wide operating range, when the load is between 25 and 75 percent of nominal capacity.

Direct energy losses with 250 kW load (losses generated by cooling etc, are not considered)



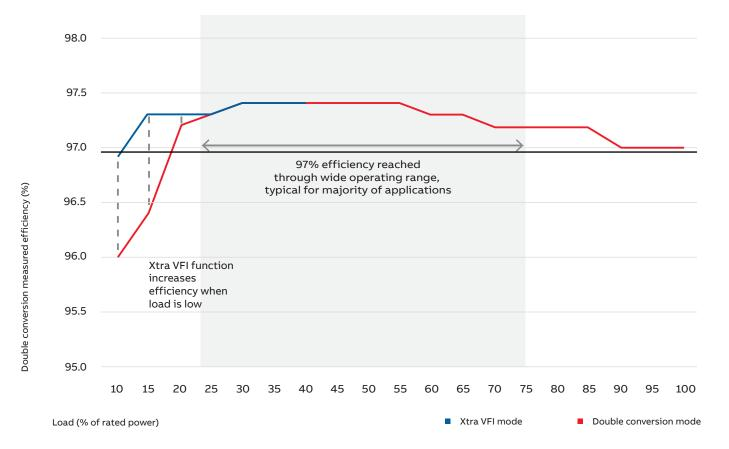


O1 Superior double conversion efficiency helps to decrease costs of operation. The Xtra VFI feature boosts efficiency when the UPS operates with low load compared to nominal capacity.

Xtra VFI – double conversion mode maximizes efficiency under low-load conditions

Under operating conditions where the load is low compared to UPS total capacity, efficiency typically suffers and relative power losses are increased. Under these conditions, by using ABB's intelligent Xtra VFI – double conversion mode, the

DPA 250 S4 can step up the system efficiency by optimizing the number of modules used in double conversion mode to feed the load. In case of a load step, more modules are switched automatically in milliseconds to online mode to secure the critical load.



Uninterruptable powerscalable from 50 kW up to 1.5 MW



01

50 kW power in one UPS module

02

1,500 kW power in one UPS system

UЗ

DPA – delivering almost infinite reliability and availability

A benefit of a modular UPS is that capacity can be easily scaled up or down. UPS system power can be optimized to match the load and upgraded easily if power demand increases. The same power protection concept can be used by loads with different power demand characteristics. This makes things easy for operations personnel and equipment maintenance.



50 kW power in one UPS module

The DPA 250 S4 modular UPS is built up from 50 kW UPS modules. Featuring the most reliable DPA architecture, each module is capable of working independently. Modules include all necessary functional parts, such as rectifier, inverter, battery converter, static bypass and back-feed protection. This allows the modules to be fully redundant with each other for maximal reliability.

250 kW N+1 redundant power in one UPS cabinet

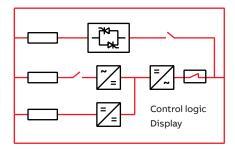
The DPA 250 S4 250 kW cabinet can host up to six 50 kW modules for 250 kW N+1 redundant power. Modules are easy to slide in and slide out. Featuring smart and secure power connectors, the DPA 250 modules can be removed, or added, while other UPS modules in the system support the load in double conversion mode.



1,500 kW power in one UPS system

Up to six 250 kW frames and up to 30 modules can be paralleled for an amazing 1,500 kW of uninterrupted power. Secure ring communication ensures there is no single point of failure in the system.

DPA 250 S4 50 kW UPS module



02



Up to 6 x 250 kW frames in parallel



01

Full flexibility to meet a variety of installation schemes

Y K

7 K

Small installation footprint saves space

The DPA 250 S4 provides up to 250 kW N+1 secured power in 0.75 m^2 . In addition, maintenance, service and all cable connections can be managed from the front of the frame cabinet, so no side or rear access is required.



Variety of options for energy backup, including lithium-ion batteries

The DPA 250 S4 can be installed with module-specific backup energy for highest availability – or a common battery for the whole UPS rack to optimize cost. The DPA 250 S4 is also compatible with lithium-ion batteries – a good option for those who look for further space savings without compromise in backup time.



Adaptable to different installation schemes

The DPA 250 S4 can be wired to have separate or common input feeds to the rectifier and static bypass. The wiring scheme is easy to change on-site before installation. Top or bottom cable entry can be chosen as a factory-installed option.



Short recharge time

Compared to other UPSs on the market, the DPA 250 S4's battery charger is very powerful. Each 50 kW module can provide up to 15 kW recharging power. This means that batteries are charged up quickly, ready to support the critical load in the next outage.

DC (battery) breakers

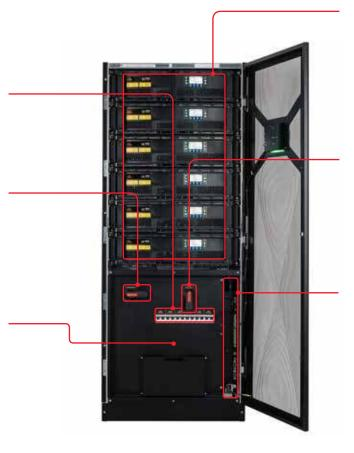
DC breakers for energy storage connection on each module separately.

Maintenance bypass (optional)

Integrated MBS is available as option for enhanced service ability with single frame installations.

I/O section and DC wiring

Wiring area has good space for service. Single and dual input feed supported as well as common or separate battery. Top or bottom cable entry supported.



Up to 6 x 50 kW UPS module

Integrated UPS module with all UPS essential functions: rectifier, inverter, static bypass, control logic and display.

Output isolation switch

Included in the standard configuration to allow disconnection of complete UPS cabinet from load supply line.

Connectivity section

Two slots for connectivity cards, eg. SNMP web card and relay board. USB and RS-232 comm. ports. Building alarm inputs / relay outputs. Connection point for parallel system communication cable.

Maximized availability with decentralized parallel architecture DPA™

01 Fail-safe operation for high power applications With DPA, the UPS is modularized, and each module has all the hardware and software needed for autonomous operation: rectifier, inverter, battery converter, static bypass switch, back-feed protection, control logic, display, and mimic diagram for monitoring and control. A module's output is not affected by failures elsewhere in the modular UPS system. If one module is lost, the others take up its load. In other words, a multimodule system is fault tolerant and there are no single points of failure. Uptime is guaranteed, and availability is maximized.



Online swappable module for continuous uptime DPA architecture enables UPS modules to operate completely independently of each other. This means that in case one UPS module needs to be removed or added to the system, this can be managed fast and seamlessly.

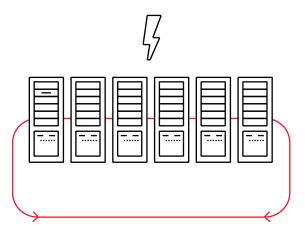
The DPA 250 S4 has a very robust design and features strong and practical handles. It is only possible to insert modules into the rack in the correct orientation and the slide rails have mechanical stoppers to stop the module from sliding out too far, thus preventing an unintentional drop.



Fail-safe operation for high power applications

When multiple DPA 250 S4 cabinets are connected in parallel for capacities beyond 250 kW, secure ring communication ensures system reliability is maintained, and that there is no single point of failure.

The ring communication technique loops back the parallel communication cable from the last frame in the system. This introduces an alternative communication path in case one cable in between two frames is disconnected for some reason.



Easy to operate

- fast and secure to maintain

The DPA 250 S4 UPS modules have a very high power density. However, in this extremely compact design, serviceability has not been compromised. A well-thought-out electrical and mechanical scheme reduces scope for human error and makes the DPA 250 S4 fast and secure to maintain and service.



< 10 min service time

The UPS modules have virtually no wiring. The circuit boards and other internal components have been positioned in such way that consumable parts that may require replacement during service life are easily extractable – making servicing safer and faster. It takes only 10 minutes to extract a module, replace consumable parts, insert it back to the system and turn it back online.



Ease of monitoring at system and module level

The system graphical display provides a clear system overview, system level commands, measurements and system status, navigation into module level, and module level measurements and status. The DPA module display allows for easy module-level data access and module management.



ABB – best quality for products and services

Certified products

The DPA 250 S4 conforms to the following IEC/EN standards:

Safety	IEC / EN 62040-1
EMC	IEC / EN 62040-2
Performance	IEC / EN 62040-3

According to the IEC 62040-3 standard, the UPS has Classification Code VFI-SS-111, where "VFI" stands for voltage and frequency independentie, the device is independent of the supply voltage and frequency fluctuations and protects loads against harmful effects of such fluctuations without discharging the power storage device. "SS" means waveforms are sinusoidal in both normal or bypass mode (the first "S") and in power save mode (the second "S"). The three digits in "111" tell that the UPS output voltage remains within the limit values of the curve 1 set out in IEC 62040-3.

When your business requires a global support network

ABB service engineers and a partner network in over 100 locations support our customers anywhere in the world, at any time.

ABB's UPS service portfolio is designed to maximize your return on investment and to keep equipment operating at the highest efficiency and availability throughout its entire lifetime. We are committed to the reliability of your operations, which is why we make every possible effort to guarantee your power availability – no matter what happens on the power supply side. We work closely with our research and development organization to develop the most advanced service technologies for our product portfolio and ensure a proactive product life cycle management.

Our services include:

- · Installation and commissioning
- Maintenance
- Repairs
- Spares and consumables
- · Extensions, upgrades and retrofits
- · Replacement
- Training
- Service agreements
- · Advanced services
- Factory acceptance tests

Tested and trusted

Comprehensive testing is crucial. Therefore, companies usually test individual products before they leave the factory. But out in the field, real life often throws up unexpected operating conditions once devices are assembled into a larger system. That is why ABB has built a facility to test even the largest UPS configurations as one entity. The facility is designed to accommodate extended UPS systems – including, for example, energy storage such as battery banks, and input and output switchgear. ABB's test capabilities allow us to address trends toward bigger, more power-hungry data centers and industrial plants that require ever-larger UPS systems.

The test center at a glance:

- The modular infrastructure enables flexible testing of one 4 MW system or two smaller systems. The UPS can be tested together with associated equipment – such as switchgear, static transfer switches, transformers, etc. - so the whole system can be quickly and smoothly integrated into the power infrastructure onsite.
- The test center can handle UPS systems for small- and medium-sized applications, as well as for power-hungry data centers and industrial plants.
- Different countries have different voltage standards - 208, 400, 480 VAC - and they can all be tested here.
- Customers and ABB engineers have a safe environment from which they can closely monitor the entire test process.
- As well as direct visual access, measurements from the test bays are displayed in the conference room.
- The facility is fully equipped with teleconference and video services to allow customer participation from anywhere on the planet.
- Around 90 percent of the power used in testing is recirculated. This massively reduces the electrical energy that is pulled from the public grid.



Technical specification

System power range 50 - 1.500 kW Nominal power y r trane 250 kW Number of UPS modules 5 + 1 Toppology Online double conversion Parallel configuration Up to 30 modules Cable entry Top or bottom Output power factor 10 Serviceability Only frontal access needed Back-feed protection Buit-in as standard NPUT NPUT NPUT NPUT NPUT NPUT Voltage tolerance (referred to 400 V) -30% as partial loads Current distortion THDI <2.8% Frequency range 35 - 70 kz OVER 0.99 Walk in / soft start Ves OUTPUT Rated output voltage Rate output voltage 380 / 400 / 415 VAC Voltage tolerance (referred to 400 V) 1 1%	GENERAL DATA	
Nominal power / frame 250 kW (N1) Number of UPS modules 5 + 1 Topology Online double conversion Parallel configuration Up to 30 modules Cable entry Top or bottom Output power factor 10 Serviceability Only frontal access needed Built-in as standard Built-in as standard INPUT INPUT New Tomatian input voltage 380 / 400 / 415 VAC Voltage tolerance freferred to 400 V() -30% at partial loads Current clistortion THDI <2.8%	System power range	50 - 1,500 kW
Number of UPS modules 5 + 1 Topology Online double conversion Parallel configuration Up 0 30 modules Cable entry Top or bottom Output power factor 10 Serviceability Only frontal access needed Back-feed protection Bulk-in as standard INPUT Normal injust voitage Normal injust voitage 380 / 400 / 415 VAC Voltage tolerance (referred to 400 V) -30% at partial loads Current distortion THDI < 2.8%	Nominal power per module	50 kW
Topology Online double conversion Parallel configuration Us to 30 modules Cable entry Top or bottom Output power factor 1.0 Serviceability Only frontal acces needed Back-feed protection Built-in as standard INPUT Image: Image	Nominal power / frame	250 kW (N+1)
Parallet configuration Up to 30 modules Cable entry Top or bottom Output power factor 10 Serviceability Only frontal access needed Back-feed protection Built-in as standard INPUT Provided protection Mominal input voltage 38 0 / 400 / 415 VAC Voltage tolerance (referred to 400 V) -30% at partial loads Current distorion THDI < 2,89% Frequency range 35 – 70 Mz Power factor 0.99 Walk in / soft start ves OUTPUT Validage tolerance (referred to 400 V) 1.3% Walk in / soft start ves OUTPUT Validage distortion THDI < 2,09% Rated output voltage 380 / 400 / 415 VAC Voltage tolerance (referred to 400 V) 1.3% Woltage distortion THDI < 2,09% Reterout of Comment (referred to 400 V) 1.3% Woltage distortion THDI < 2,09% Reterout of Comment (referred to 400 V) 1.3% Woltage distortion THDI Value (selectable) Rate power factor	Number of UPS modules	5+1
Cable entry Top or bottom Output power factor 1.0 Serviceability Only frontal access needed Back-feed protection Built-in as standard NPUT Nominal input voltage 380 / 400 / 415 VAC Voltage colerance (referred to 400 V) -50% at partial loads Current distortion THDI <2.8%	Topology	Online double conversion
Output power factor 1.0 Serviceability Only frontal access needed Back-feed protection 8ull-in as standard INPUT INPUT Nominal input voltage 380 / 400 / 415 VAC Voltage tolerance (referred to 400 V) -30% at partial loads Current distortion THDI <2.8%	Parallel configuration	Up to 30 modules
Serviceability Only frontal access needed Back-feed protection Built-in a standard NPUT Nominal input voltage 380 / 400 / 415 VAC Voltage tolerance (referred to 400 V) -30% at partial loads Current distortion THDI -28% Frequency range 35 - 70 Hz Power factor 0.99 Walk in / soft start ve OUTPUT Rated output voltage 380 / 400 / 415 VAC Voltage clistorion THDU < 2.0% Frequency 50 or 50 Hz (selectable) Rater power factor 10 Voltage distortion THDU < 2.0% Frequency 50 or 50 Hz (selectable) Rater power factor Up to 97.6% World get fliciency Up to 97.6% Overall system efficiency Up to 97.4% Overall system efficiency Up to 97.6% ENVIRONIENT Protection rating Storage temperature 25 °C to *70 °C Operating temperature 25 °C to *40 °C Altitude (above sea level) No *10 °C to *40 °C	Cable entry	Top or bottom
Back-feed protection Built-in as standard INPUT INPUT Nominal input voltage 380 / 400 / 415 VAC Voltage tolerance (referred to 400 V) -30% at partial loads Current distortion THDI <2.8% Frequency range 58 - 70 Mz Power factor 0.99 Walkin / sofstart Very Commence of Commen	Output power factor	1.0
Nominal Input voltage	Serviceability	Only frontal access needed
Nominal injurt voltage 380 / 400 / 415 VAC Voltage tolerance (referred to 400 V) - 30% at partial loads Current distortion THDI < 2.8%	Back-feed protection	Built-in as standard
Voltage tolerance (referred to 400 V) -2,8% Current (distortion THDI) <2,8%	INPUT	
Current distortion THDI <2.8%	Nominal input voltage	380 / 400 / 415 VAC
Frequency range 35 – 70 Hz Power factor 0.99 Walk in / soft start Ves OUTPUT The Control of Start of	Voltage tolerance (referred to 400 V)	- 30% at partial loads
Power factor 0.99 Walk in / soft start Yes OutPUT Rated output voltage 380 / 400 / 415 VAC Voltage tolerance (referred to 400 V) ± 1% Voltage distortion THDU < 2.0% Frequency 50 or 60 Hz (selectable) Rater power factor 1.0 EFFICIENCY Module efficiency Up to 97.6% Overall system efficiency Up to 97.4% In eco-mode Up to 99% ENVIRONMENT Protection rating Frost color rating IP 20 (IP 21 optional) Storage temperature -25 °C to +70 °C Operating temperature -25 °C to +40 °C Altitude (above sea level) 1,000 m w/o derating BATTERIES Types VRLA, open cells, NiCd and Li-lon Battery charger Decentralized charger per module COMMUNICATIONS User interface Graphical touch screen (one per frame as standard) Descritarized LCD and mimic diagram (one per module as standard) Descritarized LCD and mimic diagram (one per module as standard) Communicati	Current distortion THDi	<2.8%
Walk in / soft start Yes OUTPUT Rated output voltage 380 / 400 / 415 VAC Voltage tolerance (referred to 400 V) ± 1/% Voltage distortion THDU < 2.0% Frequency 50 or 60 Hz (selectable) Rater power factor L0 EFFICIENCY Module efficiency Up to 97.6% Overall system efficiency Up to 97.4% In eco-mode Up to 97.4% ENVIRONMENT EVENTRONIES Protection rating IP 20 (IP 21 optional) Storage temperature -25 °C to +70 °C Operating temperature -25 °C to +70 °C Operating temperature -1,000 m w/o derating BATTERIES Types VRLA, open cells, Nicd and Li-Ion Battery charger Decentralized charger per module COMMUNICATIONS Communication ports Communication ports and ports	Frequency range	35 – 70 Hz
OUTPUT Rated output voltage 380 / 400 / 415 VAC Voltage tolerance (referred to 400 V) 1 1% Voltage distortion THDU <2.0%	Power factor	0.99
Rated output voltage 380 / 400 / 415 VAC Voltage tolerance (referred to 400 V) ± 1% Voltage distortion THDU < 2.0% Frequency 50 or 60 Hz (selectable) Rater power factor 1.0 EFFICIENCY Module efficiency Up to 97.6% Overall system efficiency Up to 97.6% ENVIRONMENT Protection rating IP 20 (IP 21 optional) Storage temperature 0°C to +40°C Altitude (above sea level) 1.000 m w/o derating BATTERIS Types VRLA, open cells, NiCd and Li-ion Battery charger Decentralized charger per module COMMUNICATIONS User interface Graphical touch screen (one per frame as standard) Decentralized LCD and mimic diagram (one per module as standard) Communication ports Communication ports USB, RS-232, potential-free contacts, SNMP (optional) ENC (SMPLIANCY EMC IEC / EN 62040-2 Performance IEC / EN 62040-3 Manufacturing ISO 9001:2015, ISO 14001:2015, OHSASI8001 DMINENDINGNON Weight (without modules / without batteries) 270 kg	Walk in / soft start	Yes
Voltage tolerance (referred to 400 V) ± 1% Voltage distortion THDU <2.0%	ОИТРИТ	
Voltage distortion THDU <2.0%	Rated output voltage	380 / 400 / 415 VAC
Frequency 50 or 60 Hz (selectable) Rater power factor 1.0 EFFICIENCY Module efficiency Up to 97.6% Overall system efficiency Up to 97.4% In eco-mode Up to 99% ENVIRONMENT Protection rating IP 20 (IP 21 optional) Storage temperature 0°C to +40°C Altitude (above sea level) 1.000 m w/o derating BATTERIES Types VRLA, open cells, NiCd and Li-Ion Battery charger Decentralized charger per module COMMUNICATIONS User interface Graphical touch screen (one per frame as standard) Decentralized LCD and mimic diagram (one per module as standard) Decentralized LCD and mimic diagram (one per module as standard) Customer interface Remote shutdown, gen-set interface, external bypass contact COMPLIANCY Safety IEC / EN 62040-1 EMC IEC / EN 62040-2 Performance IEC / EN 62040-3 Manufacturing ISO 9001-2015, ISO 14001-2015, OHSAS18001 DIMENSIONS Weight (without modules / without batteries) 270 kg Weight (module 68 kg	Voltage tolerance (referred to 400 V)	± 1%
Rater power factor 1.0 EFFICIENCY Module efficiency Up to 97.6% Overall system efficiency Up to 99.4% In eco-mode Up to 99% ENVIRONMENT Protection rating IP 20 (IP 21 optional) Storage temperature -25°C to +70°C Operating temperature -0°C to +40°C Altitude (above sea level) 1,000 m w/o derating BATTERIES Types VRLA, open cells, NiCd and Li-Ion Battery charger Decentralized charger per module COMMUNICATIONS User interface Graphical touch screen (one per frame as standard) Decentralized LCD and mimic diagram (one per module as standard) Decentralized LCD and mimic diagram (one per module as standard) Customer interface Communication ports USB, RS-232, potential-free contacts, SNMP (optional) EMC COMPLIANCY Safety IEC / EN 62040-1 EMC Performance IEC / EN 62040-2 Performance IEC / EN 62040-3 Manufacturing ISO 9001-2015, ISO 14001-2015, OHSAS18001 DIMENSIONS Weight (without modules / without batteries) 270 kg Weight (without modules / without batteries) 270 kg	Voltage distortion THDU	<2.0%
EFFICIENCY Module efficiency Up to 97.6% Overall system efficiency Up to 997.4% In eco-mode Up to 99% ENVIRONMENT Protection rating IP 20 (IP 21 optional) Storage temperature -25 °C to +70 °C Operating temperature 0°C to +40 °C Altitude (above sea level) J,000 m w/o derating BATTERIES Types VRLA, open cells, NiCd and Li-Ion Battery charger Decentralized charger per module COMMUNICATIONS User interface Graphical touch screen (one per frame as standard) Decentralized LCD and mimic diagram (one per module as standard) Communication ports Customer interface Remote shutdown, gen-set interface, external bypass contact COMPLIANCY Safety IEC / EN 62040-1 EMC IEC / EN 62040-2 Performance Manufacturing ISO 9001:2015, ISO 14001:2015, OHSAS18001 DIMENSIONS Weight (without modules / without batteries) 270 kg Weight (module 68 kg	Frequency	50 or 60 Hz (selectable)
Module efficiency Up to 97.6% Overall system efficiency Up to 97.4% In eco-mode Up to 99% ENVIRONMENT Protection rating IP 20 (IP 21 optional) Storage temperature -25 °C to +70 °C Operating temperature 0°C to +40 °C Altitude (above sea level) 1,000 m w/o derating BATTERIES Types VRLA, open cells, NiCd and Li-Ion Battery charger Decentralized charger per module COMMUNICATIONS User interface Graphical touch screen (one per frame as standard) Decentralized LCD and mimic diagram (one per module as standard) Communication ports Communication ports USB, RS-232, potential-free contacts, SNMP (optional) Customer interface Remote shutdown, gen-set interface, external bypass contact COMPLIANCY Safety IEC / EN 62040-1 EMC IEC / EN 62040-3 Manufacturing ISO 9001:2015, ISO 14001:2015, OHSAS18001 DIMENSIONS Weight (without modules / without batteries) 270 kg Weight (mithout modules / without batteries) 270 kg Weight (mithout modules / without batteries) 270 kg Weight (module 68 kg	Rater power factor	1.0
Overall system efficiency Up to 97.4% In eco-mode Up to 99% ENVIRONMENT Protection rating IP 20 (IP 21 optional) Storage temperature -25 °C to +70 °C Operating temperature 0°C to +40 °C Altitude (above sea level) 1,000 m w/o derating BATTERIES Types VRLA, open cells, NiCd and Li-lon Battery charger Decentralized charger per module COMMUNICATIONS User interface Graphical touch screen (one per frame as standard) Decentralized LCD and mimic diagram (one per module as standard) Communication ports Communication ports USB, RS-232, potential-free contacts, SNMP (optional) Customer interface Remote shutdown, gen-set interface, external bypass contact COMPLIANCY Safety IEC / EN 62040-1 EMC IEC / EN 62040-2 Performance IEC / EN 62040-3 Manufacturing ISO 9001:2015, ISO 14001:2015, OHSAS18001 DIMENSIONS Weight (without modules / without batteries) 270 kg Weight (mithout modules / without batteries) 270 kg Weight (mithout modules / without batteries) 270 kg	EFFICIENCY	
In eco-mode Up to 99% ENVIRONMENT Protection rating IP 20 (IP 21 optional) Storage temperature -25 °C to +70 °C Operating temperature 0°C to +40 °C Altitude (above sea level) 1,000 m w/o derating BATTERIES Types VRLA, open cells, NiCd and Li-lon Battery charger Decentralized charger per module COMMUNICATIONS User interface Graphical touch screen (one per frame as standard) Decentralized LCD and mimic diagram (one per module as standard) Communication ports Communication ports USB, RS-232, potential-free contacts, SNMP (optional) Customer interface Remote shutdown, gen-set interface, external bypass contact COMPLIANCY EMC IEC / EN 62040-1 EMC IEC / EN 62040-2 Performance IEC / EN 62040-3 Manufacturing ISO 9001:2015, ISO 14001:2015, OHSAS18001 DIMENSIONS Weight (without modules / without batteries) 270 kg Weight module 68 kg	Module efficiency	Up to 97.6%
ENVIRONMENT Protection rating IP 20 (IP 21 optional) Storage temperature -25 °C to +70 °C Operating temperature 0°C to +40 °C Altitude (above sea level) 1,000 m w/o derating BATTERIES Types VRLA, open cells, NiCd and Li-Ion Battery charger Decentralized charger per module COMMUNICATIONS User interface Graphical touch screen (one per frame as standard) Decentralized LCD and mimic diagram (one per module as standard) Communication ports Communication ports USB, RS-232, potential-free contacts, SNMP (optional) Customer interface Remote shutdown, gen-set interface, external bypass contact COMPLIANCY EMC IEC / EN 62040-1 EMC IEC / EN 62040-2 Performance IEC / EN 62040-3 Manufacturing ISO 9001:2015, ISO 14001:2015, OHSAS18001 DIMENSIONS Weight (without modules / without batteries) 270 kg Weight module 68 kg	Overall system efficiency	Up to 97.4%
Protection rating IP 20 (IP 21 optional) Storage temperature -25 °C to +70 °C Operating temperature 0°C to +40 °C Altitude (above sea level) 1,000 m w/o derating BATTERIES Types VRLA, open cells, NiCd and Li-Ion Battery charger Decentralized charger per module COMMUNICATIONS User interface Graphical touch screen (one per frame as standard) Decentralized LCD and mimic diagram (one per module as standard) Communication ports Communication ports USB, RS-232, potential-free contacts, SNMP (optional) Customer interface Remote shutdown, gen-set interface, external bypass contact COMPLIANCY Safety IEC / EN 62040-1 EMC IEC / EN 62040-2 Performance IEC / EN 62040-3 Manufacturing ISO 9001:2015, ISO 14001:2015, OHSAS18001 DIMENSIONS Weight (without modules / without batteries) 270 kg Weight module 68 kg	In eco-mode	Up to 99%
Storage temperature -25 °C to +70 °C Operating temperature 0°C to +40°C Altitude (above sea level) 1,000 m w/o derating BATTERIES Types VRLA, open cells, NiCd and Li-Ion Battery charger Decentralized charger per module COMMUNICATIONS User interface Graphical touch screen (one per frame as standard) Decentralized LCD and mimic diagram (one per module as standard) Communication ports Communication ports USB, RS-232, potential-free contacts, SNMP (optional) Customer interface Remote shutdown, gen-set interface, external bypass contact COMPLIANCY Safety IEC / EN 62040-1 EMC IEC / EN 62040-2 Performance IEC / EN 62040-3 Manufacturing ISO 9001:2015, ISO 14001:2015, OHSAS18001 DIMENSIONS Weight (without modules / without batteries) 270 kg Weight module 68 kg	ENVIRONMENT	
Operating temperature O°C to +40°C Altitude (above sea level) 1,000 m w/o derating BATTERIES Types VRLA, open cells, NiCd and Li-Ion Battery charger Decentralized charger per module COMMUNICATIONS User interface Graphical touch screen (one per frame as standard) Decentralized LCD and mimic diagram (one per module as standard) Communication ports Communication ports Communication ports USB, RS-232, potential-free contacts, SNMP (optional) Customer interface Remote shutdown, gen-set interface, external bypass contact COMPLIANCY Safety IEC / EN 62040-1 EMC IEC / EN 62040-2 Performance IEC / EN 62040-3 Manufacturing ISO 9001:2015, ISO 14001:2015, OHSAS18001 DIMENSIONS Weight (without modules / without batteries) 270 kg Weight module 68 kg	Protection rating	IP 20 (IP 21 optional)
Altitude (above sea level) BATTERIES Types VRLA, open cells, NiCd and Li-Ion Battery charger Decentralized charger per module COMMUNICATIONS User interface Graphical touch screen (one per frame as standard) Decentralized LCD and mimic diagram (one per module as standard) Communication ports Communication ports USB, RS-232, potential-free contacts, SNMP (optional) Customer interface Remote shutdown, gen-set interface, external bypass contact COMPLIANCY Safety IEC / EN 62040-1 EMC IEC / EN 62040-2 Performance IEC / EN 62040-3 Manufacturing ISO 9001:2015, ISO 14001:2015, OHSAS18001 DIMENSIONS Weight (without modules / without batteries) 270 kg Weight module 68 kg	Storage temperature	-25 °C to +70 °C
BATTERIES Types VRLA, open cells, NiCd and Li-Ion Battery charger Decentralized charger per module COMMUNICATIONS User interface Graphical touch screen (one per frame as standard) Decentralized LCD and mimic diagram (one per module as standard) Communication ports Communication ports USB, RS-232, potential-free contacts, SNMP (optional) Customer interface Remote shutdown, gen-set interface, external bypass contact COMPLIANCY Safety IEC / EN 62040-1 EMC IEC / EN 62040-2 Performance IEC / EN 62040-3 Manufacturing ISO 9001:2015, ISO 14001:2015, OHSAS18001 DIMENSIONS Weight (without modules / without batteries) 270 kg Weight module 68 kg	Operating temperature	0°C to +40°C
Types VRLA, open cells, NiCd and Li-Ion Battery charger Decentralized charger per module COMMUNICATIONS User interface Graphical touch screen (one per frame as standard) Decentralized LCD and mimic diagram (one per module as standard) Communication ports Communication ports USB, RS-232, potential-free contacts, SNMP (optional) Customer interface Remote shutdown, gen-set interface, external bypass contact COMPLIANCY Safety IEC / EN 62040-1 EMC IEC / EN 62040-2 Performance IEC / EN 62040-3 Manufacturing ISO 9001:2015, ISO 14001:2015, OHSAS18001 DIMENSIONS Weight (without modules / without batteries) 270 kg Weight module 68 kg	Altitude (above sea level)	1,000 m w/o derating
Battery charger Decentralized charger per module COMMUNICATIONS User interface Graphical touch screen (one per frame as standard) Decentralized LCD and mimic diagram (one per module as standard) Communication ports Communication ports USB, RS-232, potential-free contacts, SNMP (optional) Customer interface Remote shutdown, gen-set interface, external bypass contact COMPLIANCY Safety IEC / EN 62040-1 EMC IEC / EN 62040-2 Performance IEC / EN 62040-3 Manufacturing ISO 9001:2015, ISO 14001:2015, OHSAS18001 DIMENSIONS Weight (without modules / without batteries) 270 kg Weight module 68 kg	BATTERIES	
COMMUNICATIONS User interface Graphical touch screen (one per frame as standard) Decentralized LCD and mimic diagram (one per module as standard) Communication ports Communication ports USB, RS-232, potential-free contacts, SNMP (optional) Customer interface Remote shutdown, gen-set interface, external bypass contact COMPLIANCY Safety IEC / EN 62040-1 EMC IEC / EN 62040-2 Performance IEC / EN 62040-3 Manufacturing ISO 9001:2015, ISO 14001:2015, OHSAS18001 DIMENSIONS Weight (without modules / without batteries) 270 kg Weight module 68 kg	Types	VRLA, open cells, NiCd and Li-Ion
User interface Graphical touch screen (one per frame as standard) Decentralized LCD and mimic diagram (one per module as standard) Communication ports Communication ports USB, RS-232, potential-free contacts, SNMP (optional) Customer interface Remote shutdown, gen-set interface, external bypass contact COMPLIANCY Safety IEC / EN 62040-1 EMC IEC / EN 62040-2 Performance IEC / EN 62040-3 Manufacturing ISO 9001:2015, ISO 14001:2015, OHSAS18001 DIMENSIONS Weight (without modules / without batteries) 270 kg Weight module 68 kg	Battery charger	Decentralized charger per module
Decentralized LCD and mimic diagram (one per module as standard) Communication ports Communication ports USB, RS-232, potential-free contacts, SNMP (optional) Customer interface Remote shutdown, gen-set interface, external bypass contact COMPLIANCY Safety IEC / EN 62040-1 EMC IEC / EN 62040-2 Performance IEC / EN 62040-3 Manufacturing ISO 9001:2015, ISO 14001:2015, OHSAS18001 DIMENSIONS Weight (without modules / without batteries) 270 kg Weight module 68 kg	COMMUNICATIONS	
Customer interface Remote shutdown, gen-set interface, external bypass contact COMPLIANCY Safety IEC / EN 62040-1 EMC IEC / EN 62040-2 Performance IEC / EN 62040-3 Manufacturing ISO 9001:2015, ISO 14001:2015, OHSAS18001 DIMENSIONS Weight (without modules / without batteries) 270 kg Weight module 68 kg	User interface	
COMPLIANCY Safety IEC / EN 62040-1 EMC IEC / EN 62040-2 Performance IEC / EN 62040-3 Manufacturing ISO 9001:2015, ISO 14001:2015, OHSAS18001 DIMENSIONS Weight (without modules / without batteries) 270 kg Weight module 68 kg	Communication ports	Communication ports USB, RS-232, potential-free contacts, SNMP (optional)
Safety IEC / EN 62040-1 EMC IEC / EN 62040-2 Performance IEC / EN 62040-3 Manufacturing ISO 9001:2015, ISO 14001:2015, OHSAS18001 DIMENSIONS Weight (without modules / without batteries) 270 kg Weight module 68 kg	Customer interface	Remote shutdown, gen-set interface, external bypass contact
EMC IEC / EN 62040-2 Performance IEC / EN 62040-3 Manufacturing ISO 9001:2015, ISO 14001:2015, OHSAS18001 DIMENSIONS Weight (without modules / without batteries) 270 kg Weight module 68 kg	COMPLIANCY	
Performance IEC / EN 62040-3 Manufacturing ISO 9001:2015, ISO 14001:2015, OHSAS18001 DIMENSIONS Weight (without modules / without batteries) 270 kg Weight module 68 kg	Safety	IEC / EN 62040-1
Manufacturing ISO 9001:2015, ISO 14001:2015, OHSAS18001 DIMENSIONS Weight (without modules / without batteries) 270 kg Weight module 68 kg	EMC	IEC / EN 62040-2
DIMENSIONS Weight (without modules / without batteries) 270 kg Weight module 68 kg	Performance	IEC / EN 62040-3
Weight (without modules / without batteries) 270 kg Weight module 68 kg	Manufacturing	ISO 9001:2015, ISO 14001:2015, OHSAS18001
Weight module 68 kg	DIMENSIONS	
	Weight (without modules / without batteries)	270 kg
Dimensions w x h x d 795 x 1 978 x 943 mm	Weight module	68 kg
	Dimensions w x h x d	795 x 1 978 x 943 mm



abb.com/ups